

THE NEW DV PRO SERIES FOR 2020

Now fully microchip reader compatible **1**











"ONE IMAGING PLATFORM FOR ALL YOUR ENDOSCOPY NEEDS"

medview dy gastro medview ihub medview dy dental medview dy airway



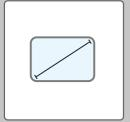




medview dv gastro

| SPECIFICATION | DV GASTROSCOPE |
|------------------|---|
| Diameter | 11mm |
| Working Length | 3.3m |
| Working Channel | 2.8mm |
| Battery Life | 4 hours, mains power back up supply |
| Portable Battery | Portable battery insufflator and portable battery suction |
| Weight | 9kg (including case) |
| Software | Integrated Smart Inspector comparing real time against saved images |
| File Format | JPEG/MPEG4 |
| Wifi | Built in Wifi |
| Bluetooth | Built in Bluetooth |

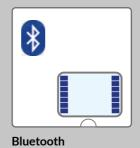






















Microchip Reader

Image/Video Capture

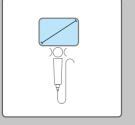
Recording Timer

German **Carry Case** Engineering

7" Touch display

Smart Inspector





















Recording Timer





Wifi 360 degrees Bluetooth Microchip Reader **Smart Inspector**

Lightweight **Carry Case**

German Engineering

SMART INSPECTOR DATA MANAGEMENT FEATURES

EVALUATE



TOUCH SCREEN

To input patient details.

Optional integration of Practice logo watermark.



SCAN MICROCHIP

Microchip bluetooth integration.




RECORDING TIMER

Live recording timer on screen.



SINGLE BUTTON RECORD

One touch record from control body.



FILE TRANSFER, REVIEW AND ARCHIVE



USB

Instant USB transfer to PC/MAC.



WIFI

Wifi transfer to PC



SMART PHONE /TABLET

Instant access to files on a smartphone/tablet via wifi. Share files instantly with contacts.



REVIEW

Easily review files in ultra HD. Simple, easy to use file management software.















PRODUCT FEATURE FOCUS

THE NEW DV PRO SERIES

REDEFINING EQUINE ENDOSCOPY STANDARDS



- Bluetooth/Microchip reader capable
- Integrated text overlay with full patient details
- Optional watermark of Practice logo



- Single button record/image capture
- 360 degrees control body rotation for left/right handed use
- 4 hours battery powered scoping time

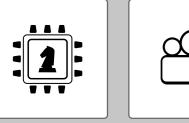


- Single handed, 4 way angulation, with 2.8mm working channel
- 8mm diameter, 1.2m length, no channel
- 9mm diameter, 1.6m length with 2.8mm working channel



- Only 6 kg, hand luggage size
- Compact Pelican case that includes all accessories
- For the international and Domestic Clinician





Microchip Reader Image/Video Capture





Lightweight Carry Case



Hand Luggage



| SPECIFICATION | ON DV1 PRO | DV2 PRO |
|-----------------|--|---------|
| Diameter | 8mm | 9mm |
| Working Length | 1.2m | 1.6m |
| Working Channel | | 2.8mm |
| Angulation | 4 way / U:210° D:90° L:100° R:100° | |
| Light Source | High power integrated LED/5000 hours | |
| Weight | 6kg (including case) | |
| Storage | 11GB Internal with removable USB function | |
| File Format | JPEG/MPEG4 | |
| Software | Integrated Smart Inspector Vet software | |
| Included | 2 x Batteries, back up power supply, carry case and neck strap | |
| Cleaning | Submersible, clean with cold disinfectant | |
| Wifi | Built in Wifi | |
| Bluetooth | Built in Bluetooth | |







LED Light Source







Image/Video Capture



Lightweight **Carry Case**



Hand Luggage



Battery Powered

- Sapphire glass lens, toughened for protection
- Supplied with high powered LED light source for complete portability

CUBECAM PRO SPECIFICATION

| Image Output | HD |
|---------------|-------------------|
| White Balance | Automatic |
| Resolution | 1280 x 576 pixels |
| Power Supply | Battery |
| Frame Rate | 50 fps |
| Light Source | High Power LED |



PRECISION GERMAN ENGINEERING





